

# **SPILLO 1 ROD SURFACE**

D42036	-
hace number	Color

Color	Finish
Temperature	Options

1.To build a product code in our configurator select the specify button on the base model # product page

2. To build a manual product code on this datasheet choose from the options listed below in blue font and add the suffix to the base model #

## GENERAL

Series: Spillo	
Subseries: Spillo 1 Rod	
Brand: Icone	
Division: Design	
Mounting Type: Surface	
Mounting Location: Wall	
Subcategory: Ambient	

Modifieng Education. Watt	
Subcategory: Ambient	
PHYSICAL	
Shape: Rectangle	
Width (mm): 32	
Width (in): 1 1/4	
Height (mm): 700	
Height (in): 27 <sup>9</sup> / <sub>16</sub>	
Extension (mm): 660	
Extension (in): 26	
Light Distribution: Direct / Indirect	
Fixture Finish: WHI / WHC / BLK / BGD	
Fixture Material: Brass	
FLECTRICAL	

ELECTRICAL
Lamp Type: LED
Total Output Wattage (W): 7.92
Dimming: 0-10V Dimming
Driver Included: Yes
Driver Location: Integrated
Driver Type: Constant Voltage - 120Vac - non-dimming
Driver Class: Class 2
Input Voltage (V): 120 - 277
Output Voltage (V): 12
Upon Request: (Not included - see components) Remote: 0-10Vdc dimming / 277Vac

#### LED

Color Temperature (°K): 2700 / 3000	
Nominal Lumen (lm): 660	
CRI: >90 CRI	
Lamp Life (hrs): 50000	

### OPTICAL

Adjustability: Tilt 90°

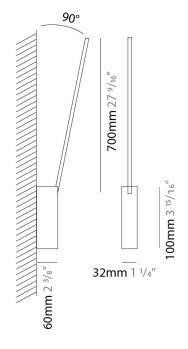
## RATINGS AND CERTIFICATIONS

Certified By: Certified for North American Standards

IP rating: IP20

TYPE
1112
SPECIFIER
QUANTITY
DATE





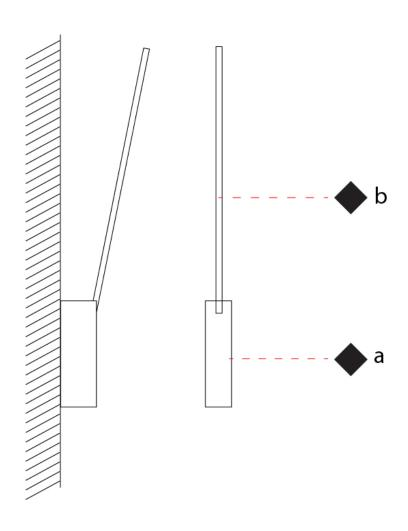




# **SPILLO 1 ROD SURFACE**

D42036-

PROJECT	
ТҮРЕ	_
SPECIFIER	_
QUANTITY	_
DATE	_







# **SPILLO 2 ROD SURFACE**

# D42047-

base number

Color	Finish
Temperature	Options

1.To build a product code in our configurator select the specify button on the base model # product page

2. To build a manual product code on this datasheet choose from the options listed below in blue font and add the suffix to the base model #

## GENERAL

Series: Spillo	
Subseries: Spillo 2 Rod	
Brand: Icone	
Division: Design	
Mounting Type: Surface	
Mounting Location: Wall	
Subcategory: Ambient	

Mounting Type: Surface
Mounting Location: Wall
Subcategory: Ambient
PHYSICAL
Shape: Rectangle
Width (mm): 32
Width (in): 1 1/4
Height (mm): 1390
Height (in): 54 <sup>3</sup> / <sub>4</sub>
Extension (mm): 860
Extension (in): 33 <sup>7</sup> / <sub>8</sub>
Light Distribution: Direct / Indirect
Fixture Finish: WHI / WHC / BLK / BGD
Fixture Material: Brass
ELECTRICAL

Tixture Fillish. Will / Wilc / BER / BOD
Fixture Material: Brass
ELECTRICAL
Lamp Type: LED
Total Output Wattage (W): 15.36
Dimming: 0-10V Dimming
Driver Included: Yes
Driver Location: Integrated
Driver Type: Constant Current - 120Vac - non-dimming
Driver Class: Class 2
Input Voltage (V): 120 - 277
Output Voltage (V): 12
Upon Request: (Not included - see components) Remote: 0-10Vdc dimming / 277Vac

## LED

Color Temperature (°K): 2700 / 3000	
Nominal Lumen (lm): 1320	
CRI: >90 CRI	
Lamp Life (hrs): 50000	

## OPTICAL

Adjustability: Tilt 90°

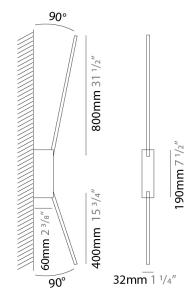
## RATINGS AND CERTIFICATIONS

Certified By: Certified for North American Standards

IP rating: IP20

PROJECT	
TYPE	
SPECIFIER	
QUANTITY	
DATE	





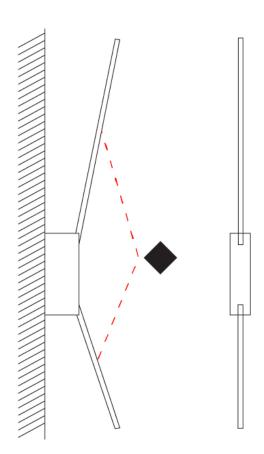




# **SPILLO 2 ROD SURFACE**

D42047-

ROJECT	
YPE	
PECIFIER	
UANTITY	_
ATE	







# **SPILLO HORIZONTAL SUSPENSION**

D42050		
base number	Color Temperature	Finish Options

1.To build a product code in our configurator select the specify button on the base model # product page

2. To build a manual product code on this datasheet choose from the options listed below in blue font and add the suffix to the base model #

## GENERAL

Series: Spillo	
Subseries: Spillo Horizontal	
Brand: Icone	
Division: Design	
Mounting Type: Suspension	
Mounting Location: Ceiling	
Subcategory: Ambient	

#### PHYSICAL

Shape: Abstract	
Width (mm): 1040	
Width (in): 40 <sup>15</sup> / <sub>16</sub>	
Height (mm): 1500	
Height (in): 59 ½	
Light Distribution: Direct	
Fixture Finish: WHI / CHR / BGD	
Fixture Material: Brass	

ELECTRICAL
Lamp Type: LED
Total Output Wattage (W): 13.20
Dimming: 0-10V Dimming
Driver Included: Yes
Driver Location: Integrated
Driver Type: Constant Current - 120Vac - non-dimming
Driver Class: Class 2
Input Voltage (V): 120 - 277
Output Voltage (V): 12
Upon Request: (Not included - see components) Remote: 0-10Vdc

dimming / 277Vac


LED	
Color Temperature (°K): 2700 / 3	3000
Nominal Lumen (lm): 1100	
CRI: >90 CRI	
Lamp Life (hrs): 50000	

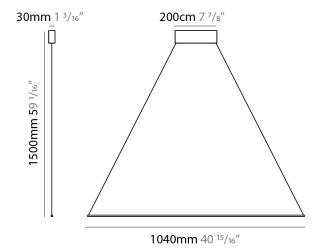
## OPTICAL

## **RATINGS AND CERTIFICATIONS**

Certified By: Certified for North American Standards
IP rating: IP20







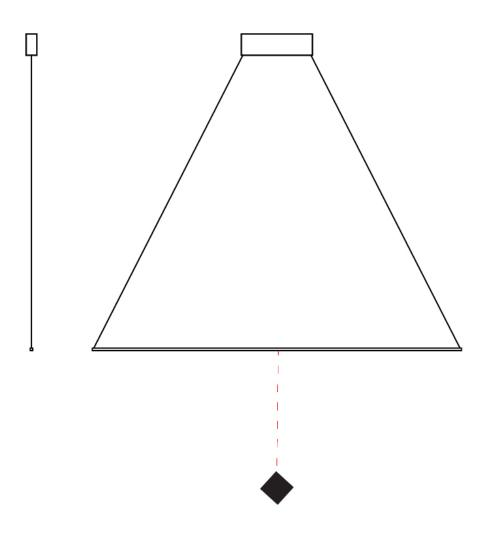




# **SPILLO HORIZONTAL SUSPENSION**

D42050-

PROJECT	
ТҮРЕ	
SPECIFIER	
QUANTITY	
DATE	







# **SPILLO VERTICAL SUSPENSION**

Temperature Options

1.To build a product code in our configurator select the specify button on the base model # product page

2. To build a manual product code on this datasheet choose from the options listed below in blue font and add the suffix to the base model #

#### GENERAL

Series: Spillo	
Subseries: Spillo Vertical	
Brand: Icone	
Division: Design	
Mounting Type: Suspension	
Mounting Location: Ceiling	
Subcategory: Ambient	

	PHYSICAL
	Shape: Rectangle
	Height (mm): 1700
	Height (in): 66 <sup>15</sup> / <sub>16</sub>
	Max. Overall Height (mm): 3000
	Max. Overall Height (in): 118 1/8
	Light Distribution: Direct / Indirect
	Fixture Finish: WHI / CHR / BGD
	Fixture Material: Brass

#### **ELECTRICAL**

Lamp Type: LED
Total Output Wattage (W): 20
Dimming: 0-10V Dimming
Driver Location: Integrated
Driver Type: Constant Voltage - 120Vac - non-dimming
Driver Class: Class 2
Input Voltage (V): 120 - 277
Output Voltage (V): 12
Upon Request: (Not included - see components) Remote: 0-10Vdc

#### LED

dimming / 277Vac

Color Temperature (°K): 2700 / 3000	
Nominal Lumen (lm): 1650	
CRI: >90 CRI	
Lamp Life (hrs): 50000	

## OPTICAL

## **RATINGS AND CERTIFICATIONS**

Certified By: Certified for North American Standards

IP rating: IP20

PROJECT	
ТҮРЕ	
SPECIFIER	
QUANTITY	
DATE	





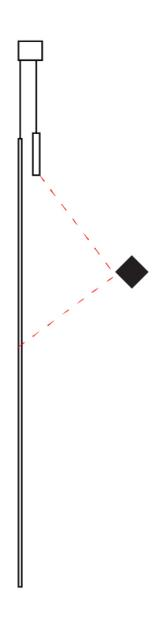




# **SPILLO VERTICAL SUSPENSION**

D42051-

PROJECT
ТҮРЕ
SPECIFIER
QUANTITY
DATE



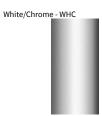




# **SPILLO**

### **Fixture Finish**

White - WHI









**Digital:** Not all screens are calibrated the same, and therefore, colors will appear differently between screens. **Physical:** When texture is involved, there will be variations in color, character and tone within a product series and between product families.





# **SPILLO**

# **LEGEND**

$\downarrow$	floor-mounted	¥	pivotable	*	special LED (upon request) RGB, RGBW, tunable, gold+, meat+, art+, fashion+
ラ	wall and ceiling: recessed and surface mounted	S	rotating	0	warm dim / natural dimming LED
1	ceiling-mounted and wall-mounted	Œ	illuminate tilted	0	rechargeable battery powered
$\rightarrow$	wall-mounted	I	color of suspension cable	ill neo	fixture with natural vivid LED (upon request)
Y	omni-directional light distribution	1	length of suspension cable	CRI	color rendering index
Ä	direct light distribution		reflector degree selection	(K)	color temperature
X	direct/indirect light distribution	s s	super spot	(M)	lumen (luminous flux)
Y	indirect light distribution	*	lens	₩	efficacy (lumens per watt)
	asymmetric light distribution	8	lens pack	UGR	Unified Glare Rating (UGR) range from 5-40
A	aura light distribution	0	shine ring	*	marine grade (AISI 316 stainless steel)
R	round wall or ceiling cut-out	0	integrated shine ring with diffuser	30	walk on
Z)	square wall or ceiling cut-out		free individual colors 01-29	<b>②</b>	drive on
4	the supplied jig specifies the cutout dimensions	ē	individual colors: 00 (free of charge), 01-25 (extra charge)	DSC	Dark Sky Compliance
<b>G</b> +.→	minimum distance (meters) lamp - object	<b>♦</b>	luminaire part to be colored (F1)	Ġ	Americans with Disabilities Act (less than 4" off the wall located between 27"-84" from floor)
$\hat{\pm}$	recessed depth		luminaire part to be colored (F2)		lamp protected against explosion
<b></b>	ceiling thickness in mm		luminaire part to be colored (F3)		blown glass using traditional methods by master glass blower
1	ceiling thickness selection		luminaire part to be colored (F4)	<b>(</b> )	acoustic material
	dimmable DP (phase), DV (0-10V), DD (dali), DS (step-dim)	•	luminaire part to be colored (F5)		protection class I, protection insulation
	included or excluded LED driver/transformer/ control gear	•	color of 3-circuit adaptor		protection class II, protection insulation
8	separately switchable	$\odot$	indirect diffuser	. <b>(1)</b>	ETL Certified to UL and CSA Standards
<b>9</b>	sensor	O	direct diffuser	շ <b>(Մ</b> ) տ	UL Certified to UL and CSA Standards
	remote control	1	ball-proof (upon request)	<b>(1)</b>	CSA Certified to UL and CSA Standards
J	available upon request	0	accessory	<b>Z</b> )	Certified for North American Standards

# **IP RATING**

IP20	protected against ingress of solid bodies greater than 12.5mm (finger)
IP33	protected against ingress of solid bodies greater than 2.5mm protected against sprays of water up to 60 degrees from the vertical (rain)
IP40	protected against ingress of solid bodies greater than 1mm (wire) no protection against the ingress of moisture
IP43	protected against ingress of solid bodies greater than 1mm (wire) protected against sprays of water up to 60 degrees from the vertical (rain)
IP44	protected against ingress of solid bodies greater than 1mm (wire) protected against water splashed from all directions
IP54	protected against limited ingress of dust (wet rooms/covered outdoor areas) protected against water splashed from all directions
IP65	protected against ingress of dust protected against jets of water
IP66	protected against ingress of dust protected against powerful jets of water or heavy seas
IP67	protected against ingress of dust protected against immersion of water between 15cm - 1m for 30 minutes
IP68	protected against ingress of dust protected against immersion of water under pressure for long periods

# **IK RATING**

100000	288 (400 C) - 26 5 (100 C) - 26 5 (
IK02	protected against 0.2 joules impact (equivalent to 0.25kg mass dropped from 80mm above the surface)
ІКОЗ	protected against 0.35 joules impact (equivalent to 0.25kg mass dropped from 140mm above the surface)
IK04	protected against 0.5 joules impact (equivalent to 0.25kg mass dropped from 200mm above the surface)
IK05	protected against 0.7 joules impact (equivalent to 0.25kg mass dropped from 280mm above the surface)
IK06	protected against 1 joules impact (equivalent to 0.25kg mass dropped from 400mm above the surface)
IK07	protected against 2 joules impact (equivalent to 0.5kg mass dropped from 400mm above the surface) $$
IK08	protected against 5 joules impact (equivalent to 1.7kg mass dropped from 300mm above the surface)
IK09	protected against 10 joules impact (equivalent to 5.0kg mass dropped from 200mm above the surface)

protected against 20 joules impact (equivalent to 5.0kg mass dropped from 400mm above the surface)

protected against 0.14 joules impact (equivalent to 0.25kg mass dropped from 56mm above the surface)